## Pantera Replacement Seat Belt Latch with floor standoff

by Gerry Romack


# Male Latch insert I made to check cars in the slavage yard.




## Fits into the female portion with the release mechanism




### New locking piece.




# The mechanism is just 1/16 of an inch longer than the Pantera latch.




## File on the backside opening till it snaps into place




### A Small flat file does the job



## patience




### More patience




### Success




### I Rounded the edges for a smoother fit




## Squaring the hole







## Actually polishing




#### A Perfect fit.



## Metal standoff holds the seat mechanism up making it easier to Latch.



### Standoff bolt assembly.



#### Final note

- Seat belt mechanism was found at
- Please email
- GLPanteraClub@gmail.com for detailed information
- Reference Seatbelt and include POCA Number.